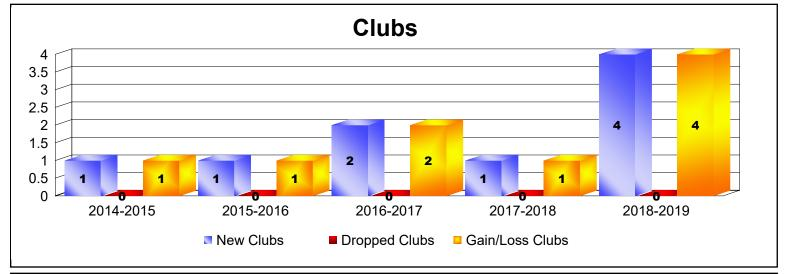
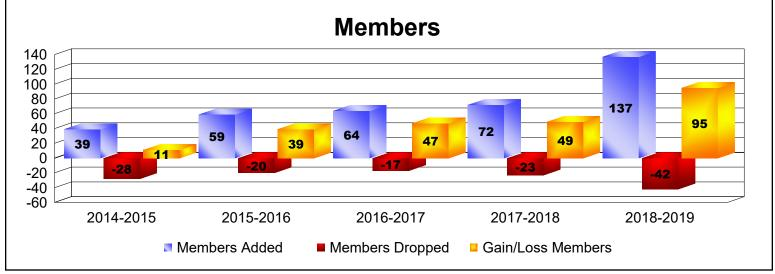
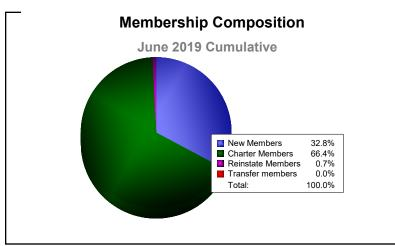
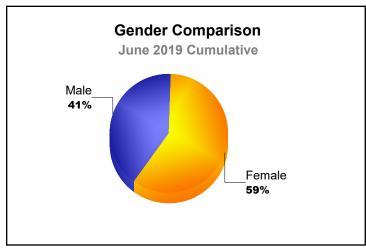
District 134 As of June 2019 Cumulative

Year	New Clubs	Dropped Clubs	Gain/ Loss Clubs	New Members	Charter Members	Reinstate Members	Transfer Members	Total Member Added	Total Members Dropped	Gain/ Loss Members
2014-2015	1	0	1	19	20	0	0	39	-28	11
2015-2016	1	0	1	36	20	1	2	59	-20	39
2016-2017	2	0	2	24	40	0	0	64	-17	47
2017-2018	1	0	1	48	24	0	0	72	-23	49
2018-2019	4	0	4	45	91	1	0	137	-42	95
Average	2	0	2	34	39	0	0	74	-26	48









MBR0065 Page 1 of 1 10/23/2019 1:29:21PM